

## **Product Datasheet**

**₩\$CEFFE®**@□

- Features :
- Constant current mode power supply
- Universal AC input / Full range
- Withstand 265VAC Surge input for 60 seconds
- Protections:Short circuit / Over voltage
- Fully isolated plastic case
- Small and compact size
- Cooling by free air convectionIP20 design 100% full load burn-in test
- Suitable for LED related fixture or appliance(such as LED Decoration or Advertisement devices)

### **ADN-12014A** ELECTRICAL SPECIFICATIONS

## **120W Single Output Constant Current**

MODEL		ADN-12014A
	RATED CURRENT	1400mA
ОИТРИТ	NOMINAL DC VOLTAGE RANGE	43-86V
	RATED POWER	120W
	RIPPLE & NOISE (max.) Note.2	350mVp-p
	VOLTAGE TOLERANCE Note.3	±5.0%
	CURRENT ACCURACY	±8.0%
	LINE REGULATION	±1.0%
	LOAD REGULATION	±3.0%
	SETUP, RISE TIME	1500ms, 40ms full load at 230VAC
	HOLD UP TIME (Typ.)	20ms full load at 230VAC
INPUT	VOLTAGE RANGE	90 ~ 264VAC
	FREQUENCY RANGE	47 ~ 63Hz
	EFFICIENCY	88%
	NO-LOAD POWER	< 0.5W at 230VAC, typical
	POWER LOSS	16,3W full load at 230VAC, input power 136,3W max.
	NOMINAL CURRENT	0.099A full load, at 230VAC 50Hz
	POWER FACTOR	0.97 full load, at 230VAC 50Hz
	TOTAL HARMONIC DISTORTION (THD)	<20% full load, at 230VAC 50Hz
	INRUSH CURRENT	<45A (twidth=490 s measured at 50% lpeak) at 230VAC 50Hz
	MAX. No.Of PSUs on 16A CIRCUIT	
	BREAKER	17 units (circuit breaker of type B) / 28 units (circuit breaker of type C) at 230VAC 50Hz
	PROTECTION CLASS	Class II, Suitable for class I luminaires
	LEAKAGE CURRENT	0.25mA at 230VAC output floating
PROTECTION	OVERLOAD	Above 5% rated output power
		Protection type: Hiccup mode, recovers automatically after fault condition is removed
	OVER VOLTAGE	112V
		Protection type : Shut off o/p voltage, clamping by zener diode
	OVER TEMPERATURE	Hiccup mode, recovers automatically after temperature goes down
ENVIRONMENT	WORKING TEMP.	-30°C 70°C (Refer to "Derating Curve")
	WORKING HUMIDITY	20 ~ 75% RH non-condensing
	STORAGE TEMP., HUMIDITY	-40°C 80°C, 10 ~ 95% RH
	TEMP. COEFFICIENT	±0.03%/°C (0~50°C)
	RATING	Indoor
	IP RATING	IP20
	MAINS SWITCHING CYCLES	>100.000
	EXPECTED LIFETIME	35.000hrs tc Max =75°C, 10% failure rate, 50.000hrs tc Max =65°C, 10% failure rate
	EXPECTED EIFETHVIE	IEC60068-2-6 TEST Fc (Sinusoidal), IEC600068-2-27 Test Ea and guidance: Shock,
	VIBRATION	IEC600068-2-29 Basic Test Part2: Bump
		10 ~ 500Hz, 2G 10min./cycle, period for 60min. Each along X, Y, Z axes
SAFETY & EMC (Note 4)	SAFETY STANDARDS	EN61347-1, Lamp controlgear - Part1:General and safety requirements
	SAFETY STANDARDS	EN61347-2-13, Lamp controlgear - Part2-13: Particular requirements for dc or ac supplied electronic control gear fo
		Led modules
	WITHSTAND VOLTAGE	1/P-O/P:500VAC
	PERFORMANCE REQUIREMENTS	EN62384, DC or AC supplied electronic control gear for LED modules
	ISOLATION RESISTANCE	I/P - O/P > 7M Ohms / 500VDC / 25°C / 70% RH
	EMC EMISSION	EN55015, EN55032 (CISPR32) Class B, EN61000-3-2 Class A, EN61000-3-3
	EMC IMMUNITY	EN61547, EN61000-4-2,3,4,5,6,8,11, EN55024
PACKAGE	DIMENSION	Lenght 212mm, With 33mm, Height 23mm
	MOUNTING HOLE SPACING	Lenght 203mm, With 17mm
	WEIGHT&PACKING	125gr. 70pcs/13.0Kgs/0.71CUFT
	CASING MATERIAL	Plastic
	1. All parameters NOT specially mentioned	are measured at 230VAC input, rated load and 25°C of ambient temperature.
	1	61 1 1 1 1 1 1 1 1 1 1 1 1 1 1 1 1 1 1
NOTE	2. Ripple & noise are measured at 20MHz	of bandwidth by using a 12" twisted pair-wire terminated with a 0.1uf & 47uf parallel capacitor.

4. The power supply is considered as a component that will be operated in combination with final equipment, Since EMC performance will be affected

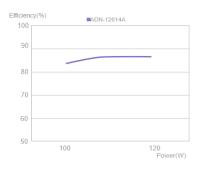
by the complete installation, the final equipment manufacturers must re-qualify EMC Directive on the complete installation again.

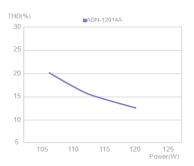


# ADN-12014A 120W Single Output Constant Current

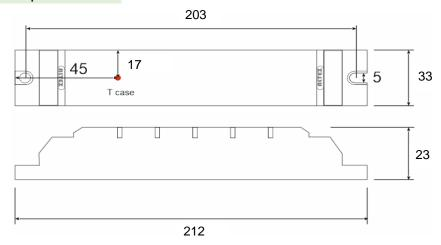
### Diagrams







#### **Mecanical Specification**



## Wiring Diagram

